1/72 SCALE PLASTIC KIT

ProfiPACK

#70111



intro

The second half of the Second World War saw the Focke-Wulf Fw 190, in its various forms, emerge as the best of what was available to the Luftwaffe. The dedicated fighter version was a high performance, heavily armed machine. Its development had a precarious beginning, against a 1938 specification issued by the Technisches Amt, RLM. The first prototype took to the air on June 1st, 1939. After a series of improvements and even radical changes, the design culminated in the fall of 1940 in the pre-series version Fw 190A-0 to the tune of twenty-eight pieces. Six of these were retained by the test unit Erprobungsstaffel 190 at Rechlin, which was tasked with conducting service trials. These revealed a wide range of flaws to the point where the RLM halted further development. Despite this, on the basis of urgings from the test unit staff, the aircraft was not shelved. After a series of some fifty modifications, the RLM gave the go ahead for the Fw 190 to be taken into inventory of the Luftwaffe. In June 1941 the Luftwaffe accepted the first of 100 ordered Fw 190A-1s, armed with four 7.9 mm MG 17s. By September 1941, II./JG 26 was completely equipped with the type, operating on the Western Front. November saw the production of the next version Fw 190A-2, powered by a BMW 801C-2, and armed with two 7.9 mm MG 17s and two MG 151s of 20 mm caliber in the wings. Part of this series received an additional pair of 20 mm MG FFs, thus attaining an armament standard of later types. Asignificant advancement to the design came in the spring of 1942, when the BMW 801D-2 became available, who's installation gave birth to the Fw 190A-3. July saw the development of the improved A-4. Both were armed with what became the standard two fuselage mounted MG 17s, two wing mounted MG 151 cannon, and two MG FF cannon, placed inboard of the wheel wells. During 1942 production had intensified, and a production facility was set up under license at Fieseler. Thanks in part to this, production rose in 1942 to 1,878 units as opposed to 224 in 1941. Large-scale production of the A-5 was initiated in April 1943, with an identical wing to the A-4, but with a nose extension that would become standard on all subsequent Fw-190A versions up to the A-9, and also on the corresponding F types. July saw the development of a new, strengthened wing, which incorporated MG 151s instead of the MG FFs in the outer position. The adoption of this wing developed the A-6 version. Further changes developed the A-7, produced during the end of 1943. This version came about with the replacement of the fuselage mounted MG 17s with 13 mm MG 131s. Further improvements led to the Fw 190A-8, and this version became the most widely produced with some 1,400 units made. The most significant change to this variant was the installation of the GM-1 nitrous-oxide injection system, for temporary power boost in combat. A portion of A-8 production was built as the A-8/R2 and A-8/R8, armed with MK 108 cannon in the outer wing location, and with armoured slabs added to the cockpit sides and a modified canopy. The final production version of the BMW 801 powered fighter was the Fw 190A-9, equipped with the BMW 801TS of 2000 hp (1470 kW). There was a parallel development of these fighter optimized aircraft with a dedicated fighter-bomber version, the Fw 190F. These aircraft had reduced wing armament to two MG 151 cannon in the wingroot position. The engine was optimized for low level operation and the armament options varied to satisfy the ground attack role, including bombs of various weight classes and a variety of anti-tank rockets. This branched into the extended range Fw 190G version. Development of the thoroughbred fighter continued in the guise of the Fw 190D, which began to reach Luftwaffe units in the second half of 1944, and was the result of mounting an in-line Jumo 213A-1 engine into a modified Fw 190A-8 airframe. Although the Fw 190 never achieved the widespread usage of the competing Bf 109, its contribution to the German Air Force was certainly significant through the second half of WWII. Fw 190s saw service on the Western Front as well as in the East. As heavy fighters with imposing firepower, they found themselves integral components, from 1943 onwards, within the units tasked with the protection of the Reich from the ominous clouds of allied fourengined bombers. This is where the A-8 version was instrumental, along with it's A-8/R2 armoured development. This version, with its firepower, was a very ominous and daunting foe for the bomber crews. From the second half of 1944, their danger was kept in check to a degree by escorting P-47s, and necessitated the development of the P-51Mustang. 70111 - NAV1

UPOZORNĚNÍ



Carefully read instruction sheet before assembling. When you use glue or paint, do not use near open flame and use in well ventilated room. Keep out of reach of small children. Children must not be allowed to suck any part, or pull vinyl bag over the head.



Před započetím stavby si pečlivě prostudujte stavební návod. Při používání barev a lepidel pracujte v dobře větrané místnosti. Lepidla ani barvy nepoužívejte v blízkosti otevřeného ohně. Model není určen malým dětem, mohlo by dojít k požití drobných dílů.

INSTRUCTION SIGNS * INSTR. SYMBOLY * INSTRUKTION SINNBILDEN * SYMBOLES



 \mathbf{G} BEND OHNOUT OPEN HOLE VYVRTAT OTVOR



SYMETRICAL ASSEMBLY SYMETRICKÁ MONTÁŽ



REMOVE ODŘÍZNOUT



OTOČIT



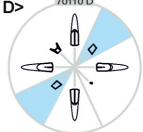
APPLY EDUARD MASK AND PAINT POUŽÍT EDUARD MASK



NABARVIT

部品

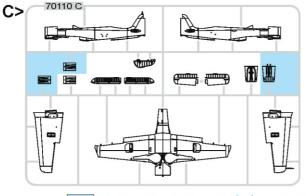
PLASTIC PARTS 70110 A A> H H 00 00 Due and Due and




70110 D







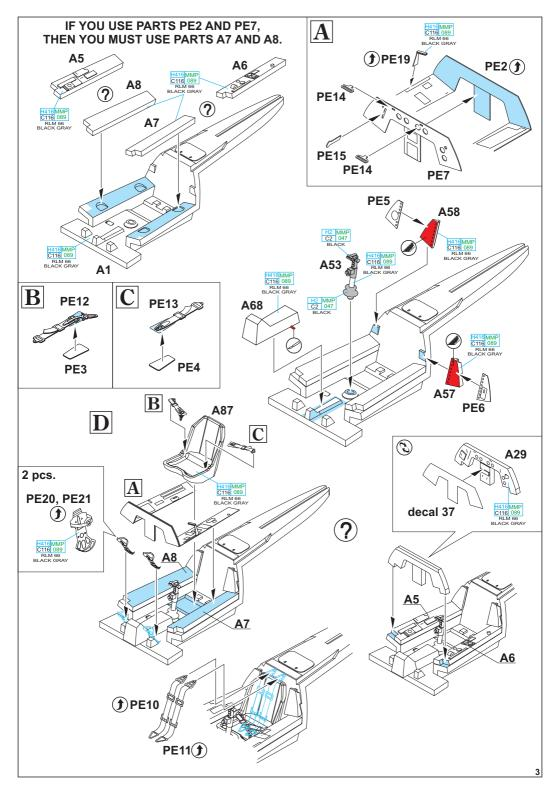


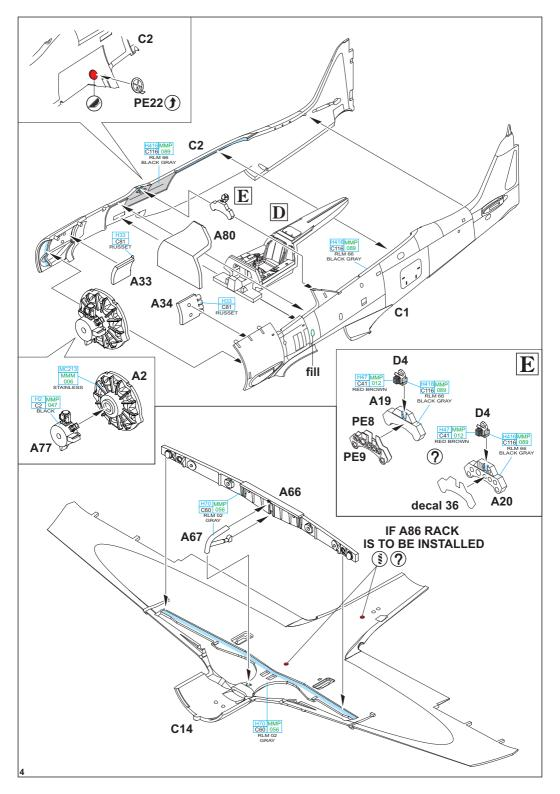
Parts not for use. -Telle werden nicht verwendet. -Plèces à ne pas utiliser. -Tyto dily nepoužíveite při stavbě. -

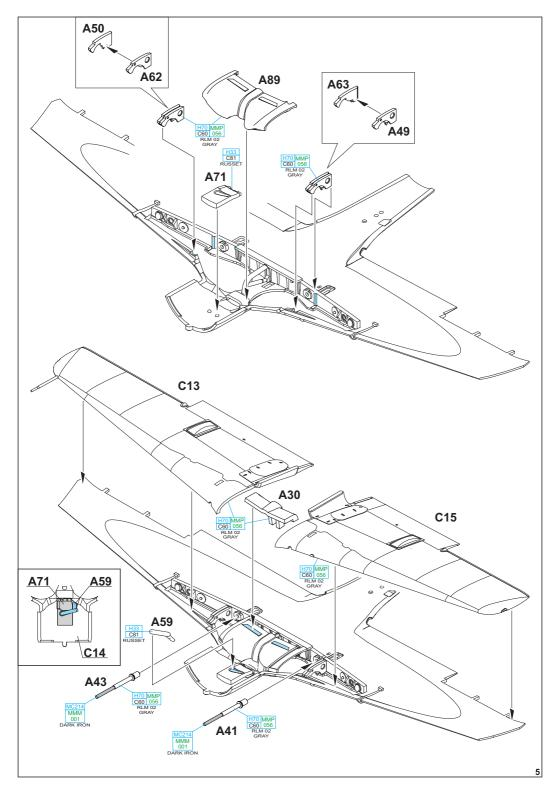
62

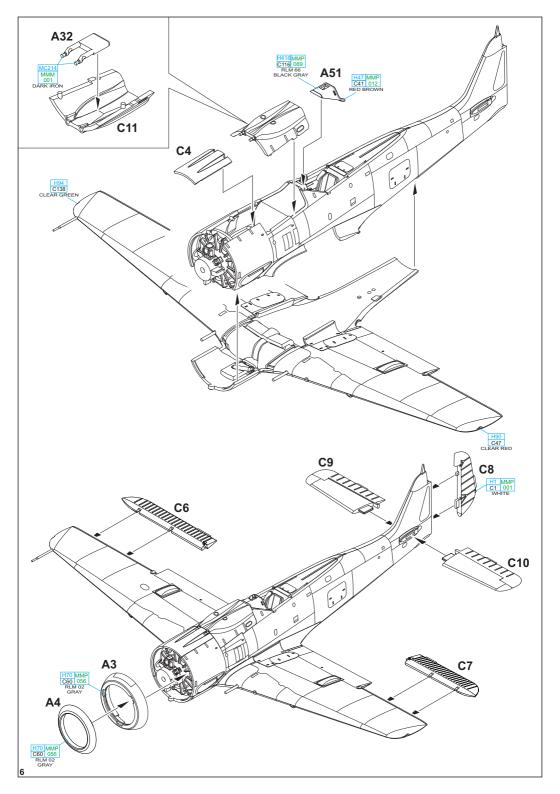
GSi Creos	(GUNZE)	MISSION MODELS	
AQUEOUS	Mr.COLOR	PAINTS	
H1	C1	MMP-001	WHITE
H2	C2	MMP-047	BLACK
H11	C62	MMP-001	FLAT WHITE
H12	C33	MMP-047	FLAT BLACK
H25	C34		SKY BLUE
H33	C81		RUSSET
H47	C41	MMP-012	RED BROWN
H65	C18	MMP-088	RLM70 BLACK GREEN
H68	C36	MMP-049	RLM74 DARK GRAY
H69	C37	MMP-050	RLM75 GRAY
H70	C60	MMP-056	RLM02 GRAY
H77	C137	MMP-040	TIRE BLACK
H80	C54		KHAKI GREEN
H90	C47		CLEAR RED

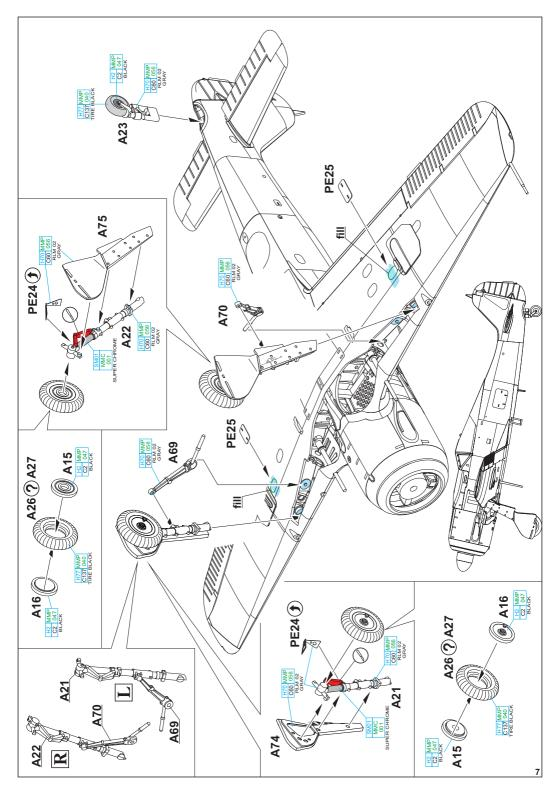
			,
GSi Creos	(GUNZE)	MISSION MODELS	
AQUEOUS	Mr.COLOR	PAINTS	
H94	C138		CLEAR GREEN
H413	C113	MMP-090	RLM04 YELLOW
H414	C114		RLM23 RED
H416	C116	MMP-089	RLM66 BLACK GRAY
H417	C117	MMP-051	RLM76 LIGHT BLUE
H421	C121	MMP-052	RLM81 BROWN VIOLET
H422	C122	MMP-053	RLM82 LIGHT GREEN
H423	C123	MMP-054	RLM83 DARK GREEN
Mr.META	L COLOR	METALLICS	
MC	213	MMM-006	STEEL
MC	214	MMM-001	DARK IRON
Mr.COLOR SUI	PER METALLIC	METALLICS	
SN	101	MMC-001	SUPER CHROME

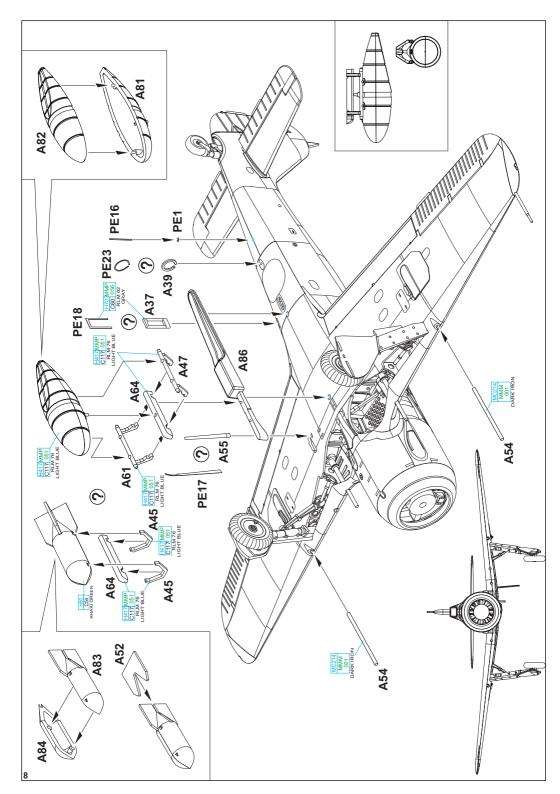


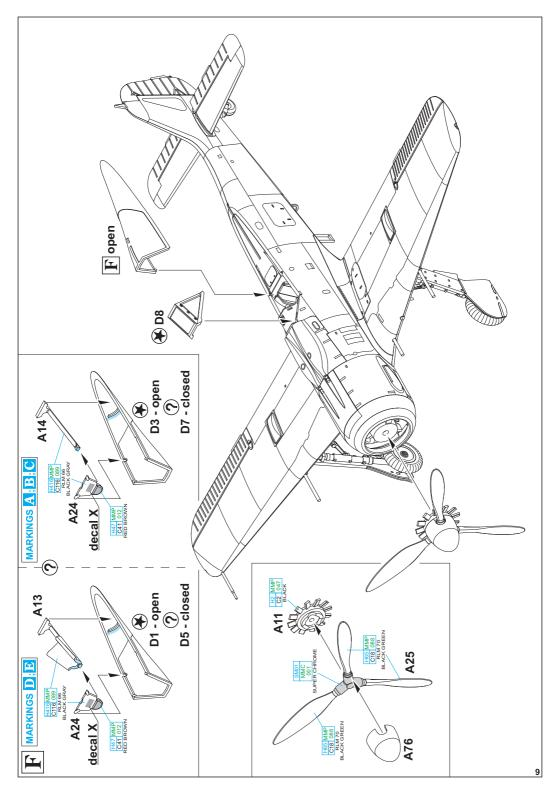


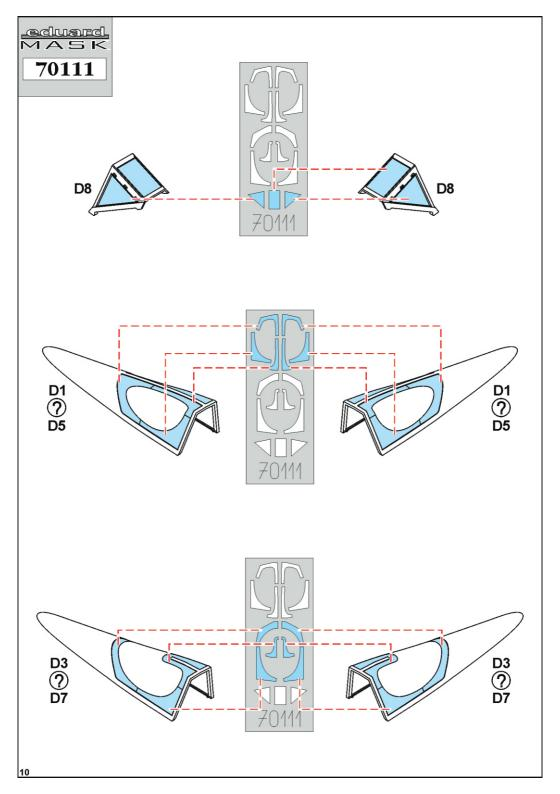






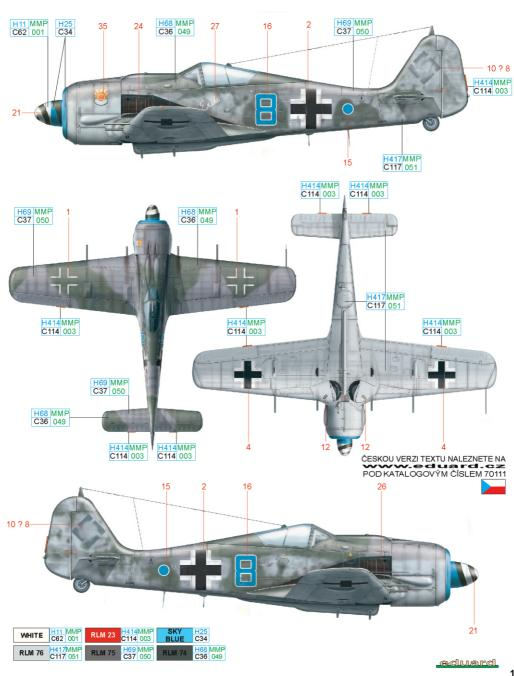







A IV./JG 5, Herdla, Norway, Spring 1945

Blue '8' with the name 'Erika' below the cockpit, was one of several Fw 190A-8 that 12./JG 5 abandoned at Herdla in Norway after disbanding in the spring of 1945. The aircraft carried RLM 74/75/76 camouflage with a blue cowl ring and spinner denoting its Staffel. The applied Adlerflugel behind the exhausts was for the noted time period uncommon. The JG 5 insignia 'Eismeer' on the engine cowl was applied only on the port side. The aircraft number was repeated on the wheel hub. IV./JG 5 took part in the defence of northern sector of occupied Europe, but was not standardized within the Defence of the Reich system.



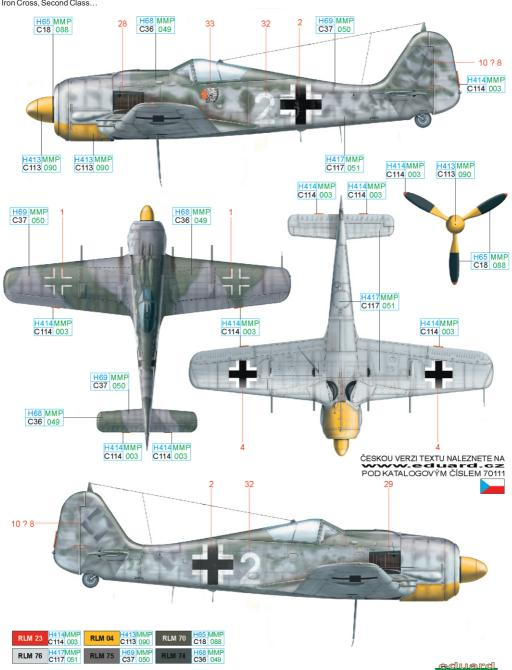
B Maj. Walter Dahl, Stab/JG 300, Jüterbog, Germany, December 1944

With the illustrated aircraft, the later of his two documented Blue '13's, Maj. Walter Dahl took part in combat operations in the Defence of the Reich in 1944, as Kommodore of JG 300. For a time, the plane carried the emblem of Stab JG 300, a B-17 sillouette in crosshairs. This emblem likely also appeared on the other side of the engine cowl. Although this was in all likelihood without a background, it has been speculated that this may also have been in a light blue color. The aircraft carries the standard camouflage of RLM 74/75/76 with obvious signs of repair and respraying. This may have included a yellow underside of the cowling, which at this time was ordered to have been overpainted. The red identification band on the fuselage used in the ID system within the Defence of the Reich may have also been switched later to blue-white- blue.




C Uffz. Julius Händel, IV./JG 54, Poland, August/September, 1944

Uffz. Julius Händel flew this very interestingly painted machine in the service of 13. (10.)/JG 54 on the collapsing Eastern Front. It carried a scheme of RLM 74/75/76 with a yellow prop hub, with the yellow extending to the propeller blades. The Indian emblem on the port side of the fuselage was an identifier for 13./JG 54. This aircraft didn't carry the IV. Gruppe marking on the rear fuselage, and has been documented without a fuselage rack. In September 1944, IV./JG 54 stood down for R and R time at Illesheim, but soon entered combat operations against the Allies when Uffz. Händel lost his life in a dogfight with USAAF Thunderbolts on September 23th, 1944 over Klevei/Nijmegen. Two days later, he was awarded the Iron Cross, Second Class...



D Lt. Gustav Salffner, 7./JG 300, Lobnitz, Germany, March 1945

White '6', flown by the CO of 7./JG 300, carried the typical camouflage pattern from the closing months of the war. The top surfaces of the fuselage was sprayed RLM 83 that carried over to the side fuselage color, RLM 76. The top of the wings were covered with RLM 75/83 (perhaps 81/83). JG 300 ID markings in their later form, composed of blue-white-blue rear fuselage stripes, were carried. The emblem consisting of a unicorn on a red background was a simplified insignia of Salffner's family. Munich's Gustav Salffner ended the war with an Iron Cross Second Class and seven confirmed and seven probable victories.



E W.Nr 380352, I./JG 11, Darmstadt, Germany, Spring 1945

This reconstruction of the aircraft discovered at Darmstadt after the end of the war shows off the late war scheme of RLM 81/83/84. The fuselage side below the cockpit carries the black and white emblem of JG 11 'Der Wächter'. The yellow band denoting service with JG 11 within the Defence of the Reich is complemented by the yellow tail surface tips.

